Lithos 400

Collection: Fusion Former name: Naxos



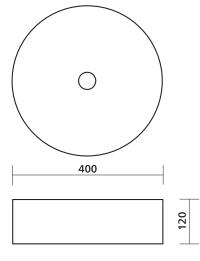
Grey Sandstone



Galala Marble



Nero Marquina Marble



Solid stone above counter basin, round

Each basin is carved from a solid piece of natural stone and there will be variations in colour and grain. This is normal and part of the beauty of a natural stone basin. Each piece has a unique look.

- Carved from solid natural stone, smooth honed finish.
- Matching stone waste included.

Order codes

191094	Lithos 400 natural stone basin, Grey Sandstone
191095	Lithos 400 natural stone basin, Galala Marble
191096	Lithos 400 natural stone basin, Nero Marquina Marble

Product details

COLOURS Three natural stone colour options, as below.

MATERIAL COLOUR TYPE OF STONE

Grey **Grey Sandstone** Sand Galala Marble Black Nero Marquina Marble

WASTE Pop-up waste supplied with basin, matching stone cap.

OVERFLOW No overflow.

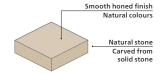
WEIGHT Approximate weight 17.5 kg.

FIXING Always use the actual basin to verify cutout.

Use silicone sealant. Do not use epoxy type adhesives.

Natural stone basins – carved from solid stone •••

- Our stone basins are beautifully handcrafted from solid natural stone with a smooth honed finish. They come with a matching stone waste.
- Natural stone has been used in bathrooms for thousands of years and is extremely durable and easy to clean.
- The natural colours and variations of stone offer depth and subtlety. They have a presence that adds a mood of rawness and authenticity.
- Each piece is unique, just as nature intended.
- Natural stone should to be sealed every 2-3 years to maintain its optimum appearance.



AVAILABLE FOR

Basins



Natural stone - Grey Sandstone



Natural stone - Galala Marble (sand colours)



Natural stone - Nero Marquina Marble



- All measurements are in millimetres.
- Dimensions are nominal and subject to normal ceramic manufacturing variations of ±5mm.
- Fixing: Use silicone sealant. Do not use epoxy type adhesives.
- Always use the actual basin to verify cutout.
- $Specifications \ may \ vary \ without \ notice \ as \ part \ of \ our \ continuous \ improvement \ practices.$
- Clean with a damp cloth. Do not use abrasive cleaners, liquids or pastes.

Natural stone basins – solid, carved Care and maintenance guide

Tips for looking after your natural stone basin

The honed surface of your natural stone basin is already sealed when you receive it. This means your basin has been treated with a water-repellent sealant that has penetrated the surface of the stone to help repel liquids.

Your natural stone basin is durable but needs care to preserve its beauty. Here are some basic guidelines:

- For daily maintenance, clean the natural stone surface with a soft cloth and warm soapy water or use a professional non-abrasive PH-neutral stone cleaner. Rinse, then dry with a soft cloth.
- Seal the surface of your basin at least every 2 years using a water-based sealer for natural stone.
- We recommend that you use professional stone sealing products such as Lithofin MN Stain-Stop.

Sealing the surface

The basin has already been sealed after manufacture. We recommend that you protect the surface by sealing it with professional stone sealer at least every 2 years. Follow the stone sealer manufacturer's instructions carefully.

The instructions below are a guide:

- Clean the basin with a soft cloth and warm water. Do not to use acid or alkali cleaners as these may damage the surface.
- Use a hair dryer to dry the surface.
- Using a clean soft cloth, wipe sealant onto the surface of the basin evenly.
- Wait for 10-20 minutes to let the surface dry naturally, then wipe over the surface again. Repeat this process 2-3 times.
- When the basin is dry, it can be used.

Caring for natural stone - general tips

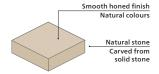
Natural stone is porous and needs to be sealed so that the surface repels water and other liquids. (Your basin has already been sealed at the time of purchase.)

Some tips to note about caring for natural stone:

- Unsealed stone is susceptible to staining and may absorb moisture.
- Wipe up any spills immediately.
- Do not allow surface deposits to build up on the stone surface, eg soap, salts.
- Thoroughly rinse and dry the stone surface after washing.
- Do not use acid or alkilis on natural stone, including: acidic cleaners, ammonia, abrasive cleaners, vinegar, alcohol, window cleaner, lemon.
- Do not rub the stone surface with abrasive materials or substances.
 Stone can be scratched by grit and abrasive items. Do not use abrasive pads or cleaning agents, steel wool, metal brushes etc.
- It is possible to hand polish the stone surface using a stone polishing pad. Our natural stone basins come with a semi-matte honed finish, rather than a glossy high polished finish.

Natural stone basins – carved from solid stone

- Our stone basins are beautifully handcrafted from solid natural stone with a smooth honed finish. They come with a matching stone waste.
- Natural stone has been used in bathrooms for thousands of years and is extremely durable and easy to clean.
- The natural colours and variations of stone offer depth and subtlety. They have a presence that adds a mood of rawness and authenticity.
- Each piece is unique, just as nature intended.
- Natural stone should to be sealed every 2-3 years to maintain its optimum appearance.







Natural stone – Grey Sandstone



Natural stone - Galala Marble (sand colours)



Natural stone – Nero Marquina Marble



Please not

- All measurements are in millimetres.
- Dimensions are nominal and subject to normal ceramic manufacturing variations of ±5mm.
- Fixing: Use silicone sealant. Do not use epoxy type adhesives.
- Always use the actual basin to verify cutout.
- Specifications may vary without notice as part of our continuous improvement practices.
- Clean with a damp cloth. Do not use abrasive cleaners, liquids or pastes.