Chios 550 🥪

Collection: Essential



Wall basin, D-shaped Optional shroud

This modern, practical basin maximises bowl capacity in a compact space. The optional shroud covers wall exit pipes. Or use a bottle trap for a different look with exposed plumbing.

Order codes

192703	Chios 550 basin, 1 taphole
--------	----------------------------

192704 Ceramic shroud to suit Chios 550 basin (optional extra)

Product details

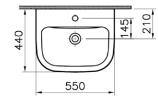
TAPHOLE 1	taphole.
-----------	----------

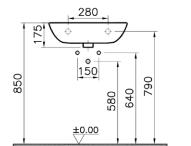
WASTE Suits 32 mm non-overflow waste (not supplied).

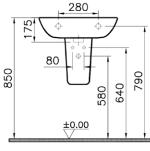
- OVERFLOW Has overflow.
- MATERIAL Vitreous china.

COLOUR White, gloss finish.

FIXING Always use the actual basin to verify cutout. Use silicone sealant. Do not use epoxy type adhesives.







Premium Basin Wastes (AVAILABLE SEPARATELY)		
POP-OUT BASIN WASTE – CERAMIC CAP + CHROME BASE		
192257	Ceramic Pop-out Basin Waste, White Silk Matte	
102258	Ceramic Pon-out Basin Waste White Gloss	

192258Ceramic Pop-out Basin Waste, White Gloss192259Ceramic Pop-out Basin Waste, Black Silk Matte(Note: Ceramic cap also available in other colours.)

POP-OUT BASIN WASTE - COLOUR METAL CAP + COLOUR BASE



Basin has integrated overflow.

SEIMA kitchen + laundry + bathroom ware

Please note

- All measurements are in millimetres.
- Dimensions are nominal and subject to normal ceramic manufacturing variations of ±5mm.
- Wastes, taps and bottle traps shown in images are not included unless specified.
- Fixing: Use silicone sealant. Do not use epoxy type adhesives.
- Always use the actual basin to verify cutout.
- Specifications may vary without notice as part of our continuous improvement practices.
- Clean with a damp cloth. Do not use abrasive cleaners, liquids or pastes.

seima.com.au