Modia Wall Hung 🛇

Collection: Elevate

Former name: Modia Wall Hung



Toilet seat options. Our premium toilet seats are made from Thermoset, a rigid, ceramic-like material that is anti-scratch and easy to clean.

Premium Thermoset (UF)

- SLIM SEAT
- 20 mm lid profile
- Premium qualityEasy to clean, anti-scratch
- Rigid, ceramic-like surface
- Made from Thermoset (UF)
- FLAT SEAT Flat lid and seat Premium quality
 Easy to clean, anti-scratch
- Rigid, ceramic-like surface
- Made from Thermoset (UF)

- Wall hung toilet suite Clean Flush
- Wall hung pan details:
- Stylish minimalist design, sits flat against wall
- Clean Flush rimless pan design for an efficient, powerful flush
- White vitreous china
- _ Easy-clean quick release seat with stainless steel pins, soft closing
- _ P trap
 - In-wall cistern with frame details:
 - Hidden cistern activated through a premium pneumatic system connected to the flush plate buttons
 - Fully insulated with anti-condensation foam to prevent moisture escape
 - _ Easy to install and service through the flush plate
 - _ WELS 4 star 4.5/3L water saving flush

Order codes

TOILET PAN and seat only (NO CISTERN)

191166 Modia WH pan and FLAT seat

Modia WH pan and SLIM seat 191964

TOILET SUITE — Standard wall installation — C200 CISTERN

Modia WH pan, FLAT seat, C200 in-wall cistern 191845 191966 Modia WH pan, SLIM seat, C200 in-wall cistern

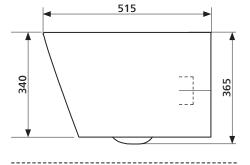
TOILET SUITE — Nib wall installation — C201 CISTERN

Modia WH pan, FLAT seat, C201 in-wall cistern (nib wall) 191911 191965 Modia WH pan, SLIM seat, C201 in-wall cistern (nib wall)

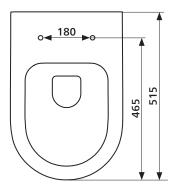
Order flush buttons separately.

Product details

PAN	Wall faced with rimless Clean Flush pan design.
MATERIAL	White vitreous china.
TRAPS	Suitable for P trap installations.
SEAT	Quick release seat with stainless steel hinges, soft closing.
WELS	4 star rating 4.5/3 litre water saving flush.
CISTERN	Wall hung pan suits in-wall cistern with frame.



360 180 100 8 4 200 100 290 ស្ព 150 285 0 (FFL)



SEIMA

Please note

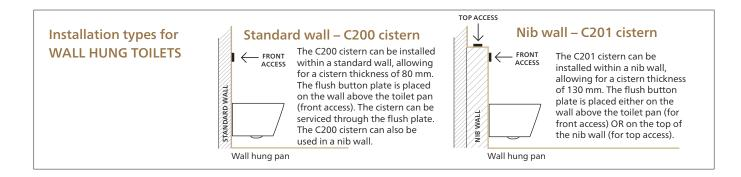
- Installation shall be in accordance with AS/NZS3500. All measurements are in millimetres. Height dimensions are to base of pan. Make allowance for bedding.

- Bedding: Pan may be bedded with cement base or using silicone sealant. Fix pan to floor using a sand cement mixture of 3:1 to a depth of 60mm. Do not use lime or fast-drying cement.
- Bracket fixing: The pan should be bedded with silicone sealant and fixed with the brackets supplied. Do NOT use epoxy type adhesives.
- Dimensions are nominal and subject to normal ceramic
- manufacturing variations. Specifications may vary without notice as part of our
- continuous improvement practices. Clean with a damp cloth. Do not use abrasive cleaners. liquids or pastes.
 - modia-wh-ds v 4.0 page 1 of 2

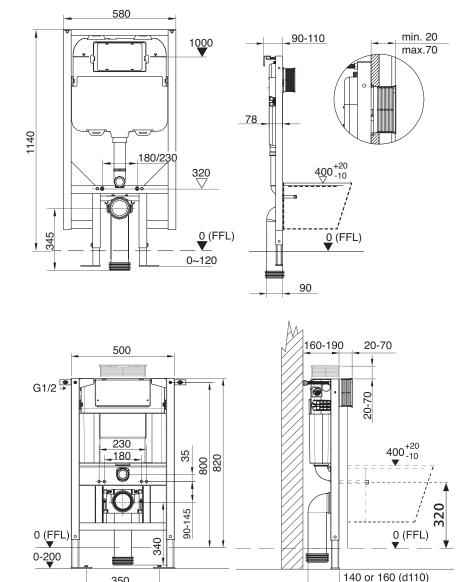
seima.com.au

kitchen + laundry + bathroom ware

Modia Wall Hung Data sheet page 2 of 2



MODIA WALL HUNG pan + C200 IN-WALL SLIM cistern



MODIA WALL HUNG pan + C201 IN-WALL **UNDERCOUNTER** cistern

SEIMA kitchen + laundry + bathroom ware

Please note

- Installation shall be in accordance with AS/NZS3500. All measurements are in millimetres. Height dimensions are to base of pan. Make allowance for bedding.

350

- Bedding: Pan may be bedded with cement base or using silicone sealant. Fix pan to floor using a sand cement mixture of 3:1 to a depth of 60mm. Do not use lime or fast-drying cement.
- Bracket fixing: The pan should be bedded with silicone sealant and fixed with the brackets supplied.
- Do NOT use epoxy type adhesives.
- Dimensions are nominal and subject to normal ceramic manufacturing variations.
- Specifications may vary without notice as part of our continuous improvement practices.
- Clean with a damp cloth. Do not use abrasive cleaners, liquids or pastes.